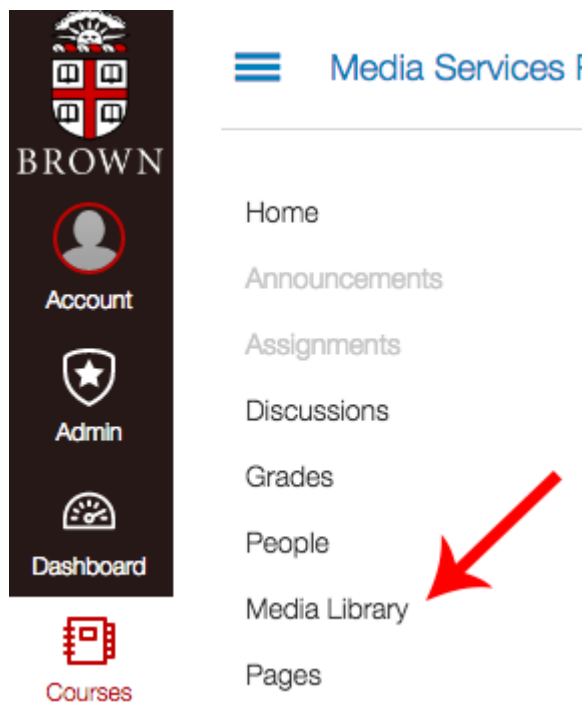


How to Access Online Movies in Canvas through Media Library


Stephanie Obodda - 2018-02-23 - Comments (0) - Online Movies





How to Access Online Movies in Canvas

All new media related to your course(s), inclusive of Online Movies, can now be found in the Media Library located in the left navigation in your Canvas course.



After opening the Media Library you should see a collection of all content related to the course. There should be a playlist for Online Movies.


Search in folder "Media Service Canva..."  [Create](#) Powered by Panopto


Media Service Canvas Playpen    


Sort by: Name Duration Date


[Lecture Capture Demo](#) [Media Service Canvas Pl...](#) [Video Production samples](#)


[Add folder](#)

 [Online Movies](#)
3 months ago in Media Service Canvas Playpen

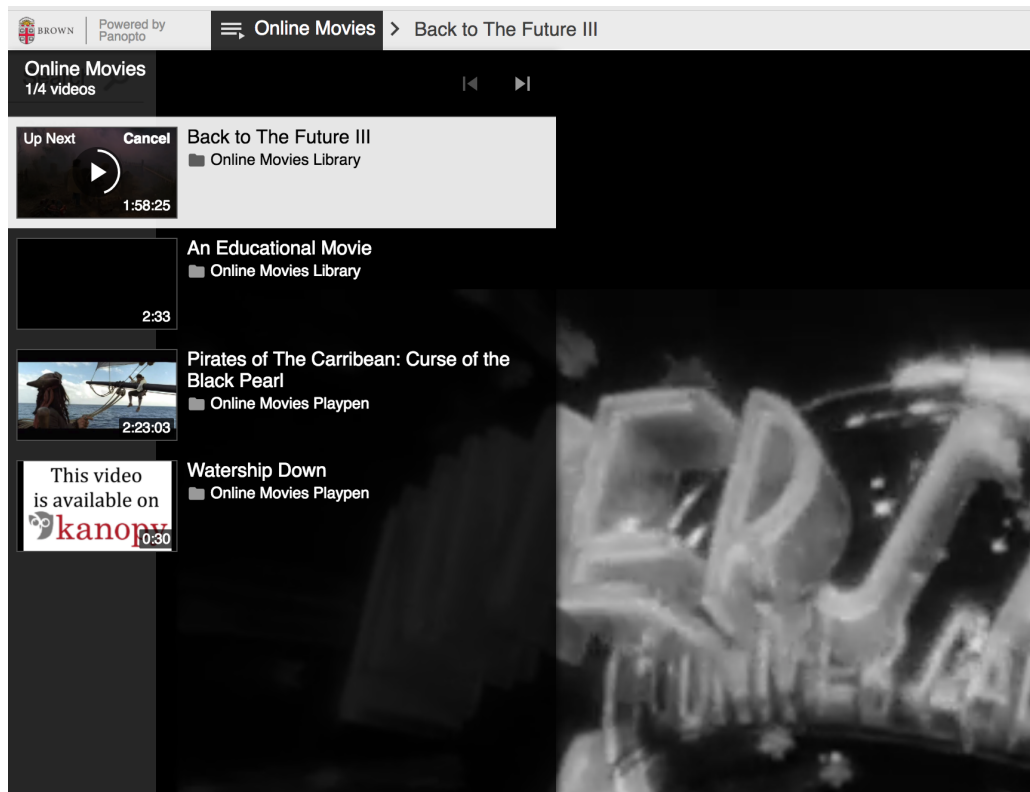
 [bootcamp test](#)
5 months ago in Media Service Canvas Playpen
[Settings](#) [Share](#) [Edit](#) [Stats](#) [Delete](#)

 [Panopto at Brown Introduction](#)
a year ago in Media Service Canvas Playpen

 [Autotracking Demo Capture](#)
2 years ago in Media Service Canvas Playpen
The autotracking camera utilizes a dual camera lens set up to accurately track a speaker based on motion and human subject recognition.

 [Assignment 1 - How do you make videos?](#)
2 years ago in Media Service Canvas Playpen

Selecting the Online Movies playlist will open the player and allow you to select a video from the drop down menu. If none are selected the player will begin the first film on the list and continue to autoplay unless manually stopped.



(Note: the playlist may contain videos available from other sites such as Kanopy, users have the option to watch them within the Panopto window or can redirect to the external website.)

Select the movie you want to watch and it will begin playing in the player window.



While viewing you will have options to

- select full screen viewing
- add personal notes

- adjust volume
- adjust playback speed
- change viewing quality

To return to the course folder simply close the movie tab.

If you return at a later date, the player will remember where you last left off the video and begin playing from your last viewing point.